Half-Year Results 2019



Olten, 26 August 2019



Agenda



- 1. Alpiq generates solid half-year operating result as expected
- 2. Key financial figures
- 3. Alpiq will benefit from increased prices from 2020 onwards
- 4. Decarbonisation opens up new business opportunities
- 5. Questions and answers

Alpiq generates solid half-year operating result as expected









Alpiq well positioned with its business model

- EBITDA before exceptional items down on previous year as expected:
 CHF 55 million
 - Positive European and strong trading business: CHF 111 million
 - Unprofitable Swiss electricity production: CHF -56 million

Solid balance sheet

- Operating cash flow increased: CHF 80 million
- Liquidity strengthened: CHF 1.31 billion
- Equity ratio increased: 46.6 %

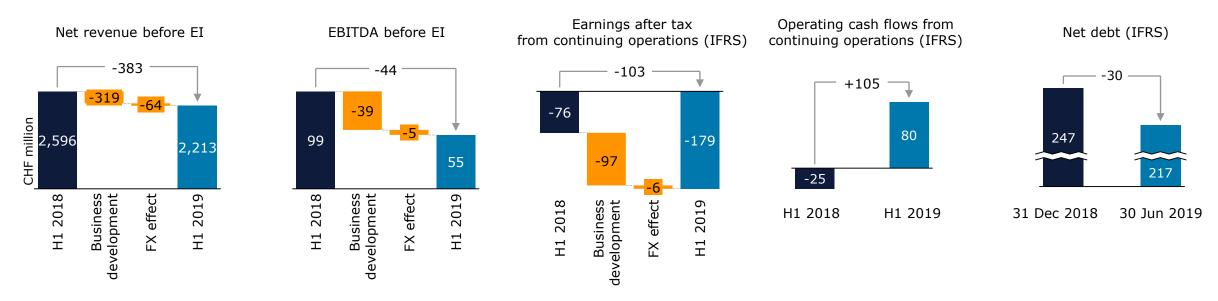
Decarbonisation opens up new business opportunities

- Phasing out coal reduces Alpiq's carbon footprint by 2.1 million tonnes per year
- Alpiq as enabler of CO₂-free mobility
- Flexible energy storage solutions as a core competence

2019 interim key financial figures



Alpiq generates solid half-year operating result as expected



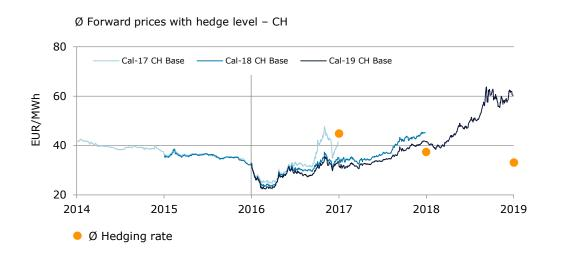
Results of operations before exceptional items (EI)

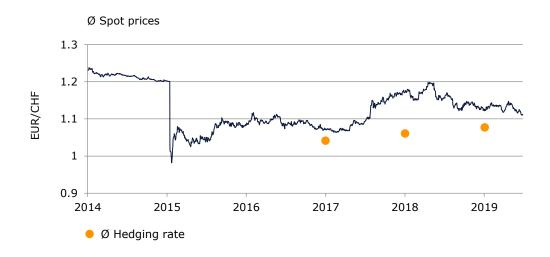
- As announced, EBITDA of CHF 55 million down on the previous year. Lower contributions by Generation Switzerland and Generation International, partly compensated for by better trading results in Italy and positive development in Eastern Europe
- Operating cash flows up on the previous year
- Reduction of net debt compared to the end of 2018

Hedging transactions for Swiss electricity production with time-delayed effect



Alpiq hedges energy and currency in advance on a rolling two- to three-year basis on average





Time lapse of wholesale price effect causes lower earnings in H1 2019

Ø Hedging rate 2017: 44 EUR/MWh 2018: 38 EUR/MWh

H1 2019: 34 EUR/MWh

Currency effect with marginal impact compared to the previous year

Ø Hedging rate 2017: 1.04 EUR/CHF

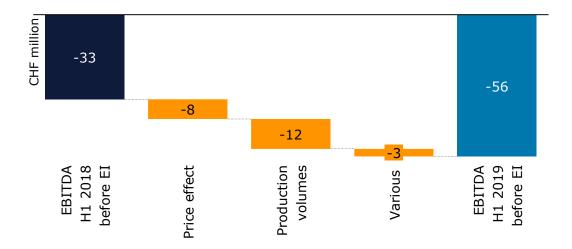
2018: 1.06 EUR/CHF

H1 2019: 1.08 EUR/CHF

Development of EBITDA by business division (I)



Unprofitable Swiss electricity production



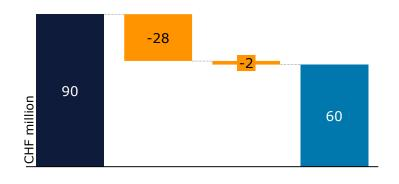
Generation Switzerland

- Alpiq systematically hedges production in the market against price and currency fluctuations
- It hedges in advance on a rolling two- to three-year basis on average
- Earnings burdened compared to the previous year having been hedged at lower prices
- Production volumes down on the previous year:
 - Long-term purchase agreement in the area of nuclear energy expired
 - Lower inflows in the area of hydropower

Development of EBITDA by business division (II)

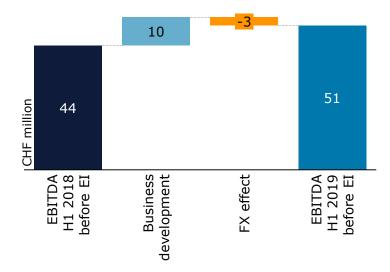


Positive European and strong trading business



Generation International

- Thermal production: Down on the previous year due to a newly negotiated energy contract in Hungary attributable to changes in market conditions
- Renewable energies: Down on the previous year mainly due to less wind in Italy



Digital & Commerce

- Excellent results in the ancillary services market in Italy
- Positive development in Eastern Europe

Development of EBITDA before EI after phase-out of coal



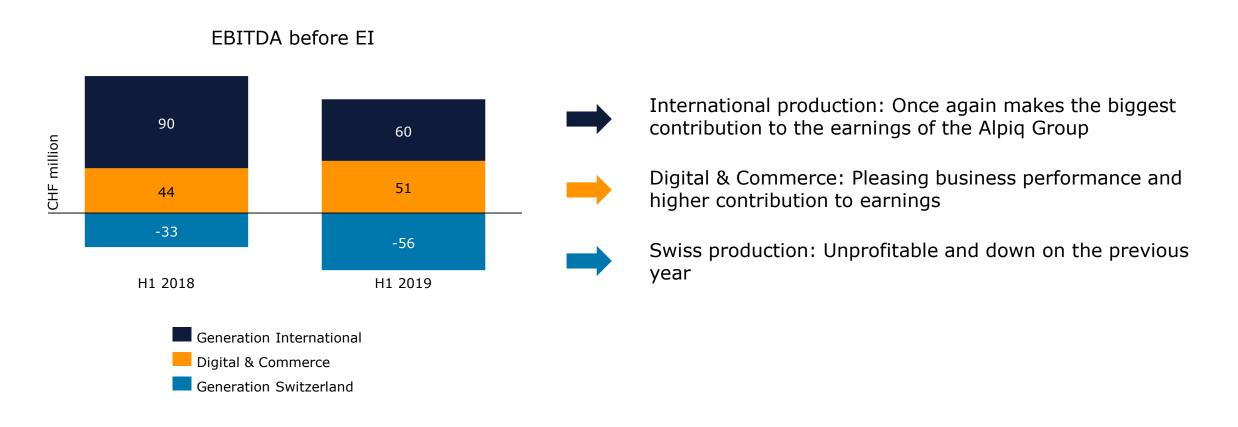
Phase-out of coal drastically reduces Alpiq's carbon footprint: Divestment of brown coal power plants is expected to be completed in the second half of 2019



Alpiq generates solid half-year operating result as expected



Positive European and strong trading business



Exceptional items on EBITDA level



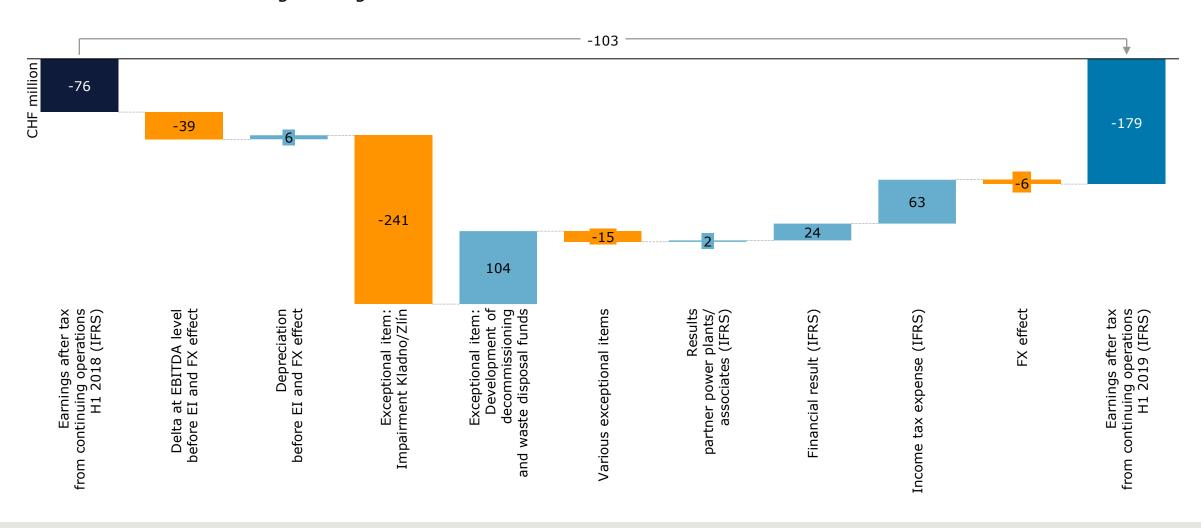
Alpiq uses alternative performance measures to measure and present its operating performance, making adjustments to the IFRS results for so-called exceptional items (EI).

CHF million	H1 2019	H1 2018
Development of decommissioning and waste disposal funds	78	-26
Effects from business disposals	2	-1
Impairment losses and onerous contracts	-39	2
Restructuring costs and litigation	-3	-7
Fair value changes (accounting mismatch)	25	-6
Total exceptional items on EBITDA level	63	-38

Development of earnings after tax from continuing operations (IFRS)

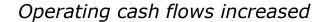


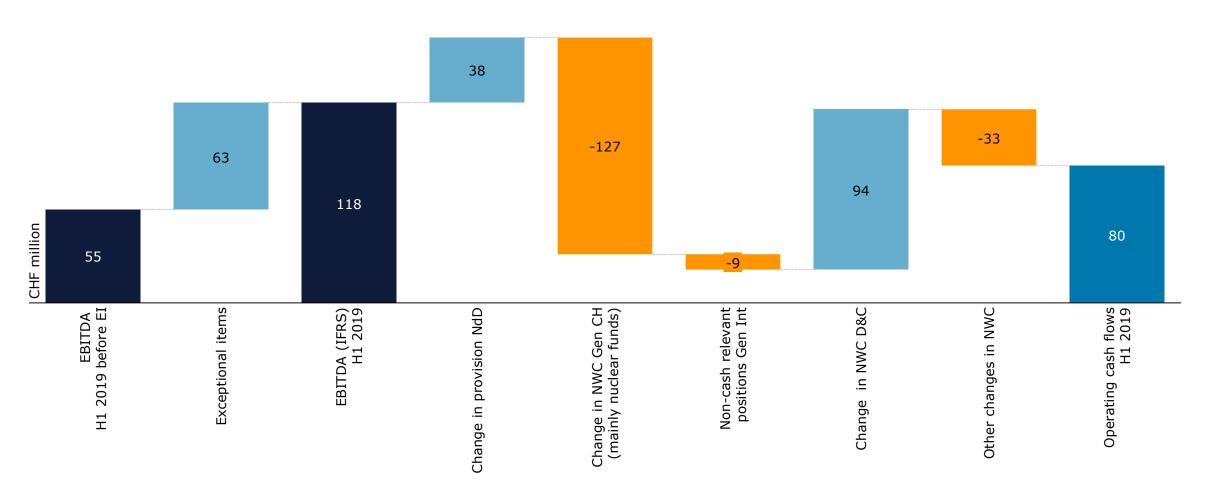
Phase-out of coal burdening earnings



Development of operating cash flows



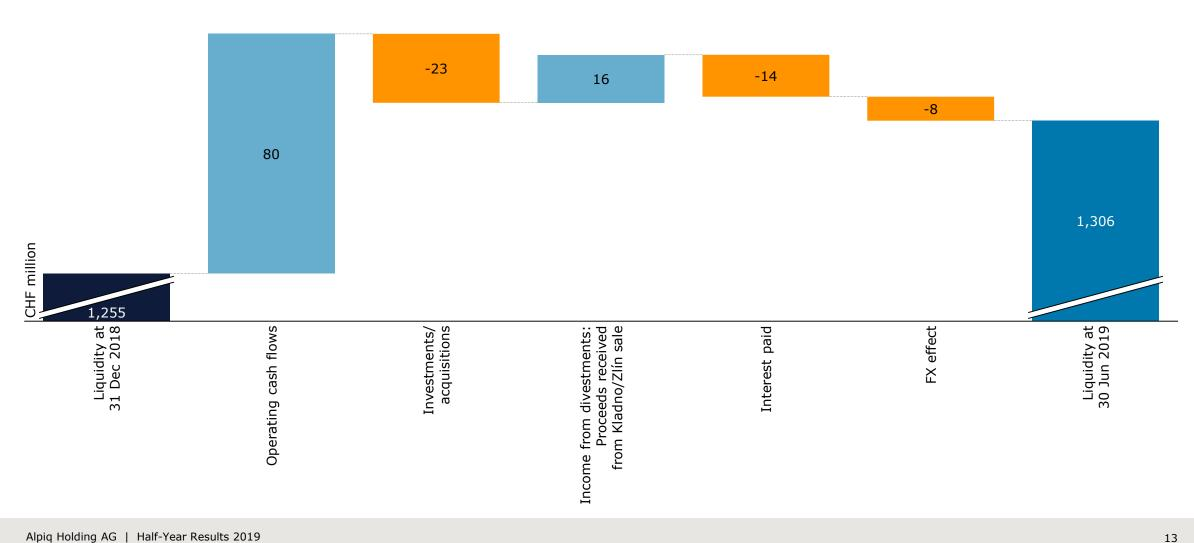




Cash flow



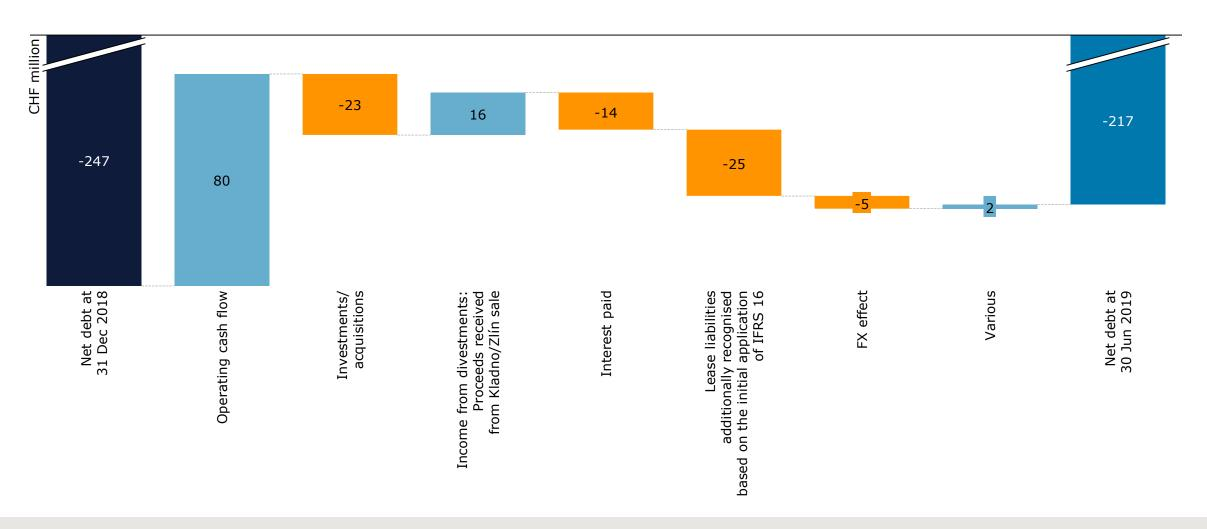




Development of net debt



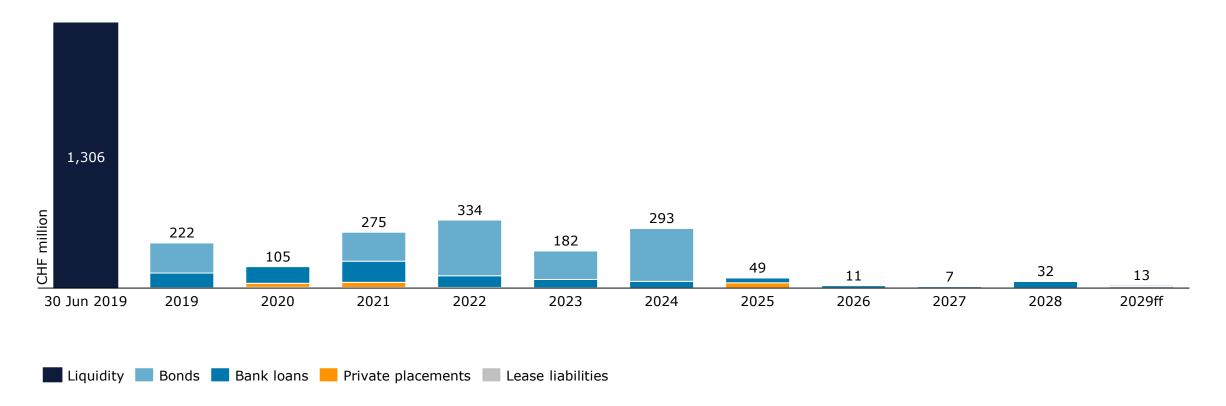
Reduction of net debt compared to the end of 2018



Maturity profile at 30 June 2019



Financial liabilities staggered over long term

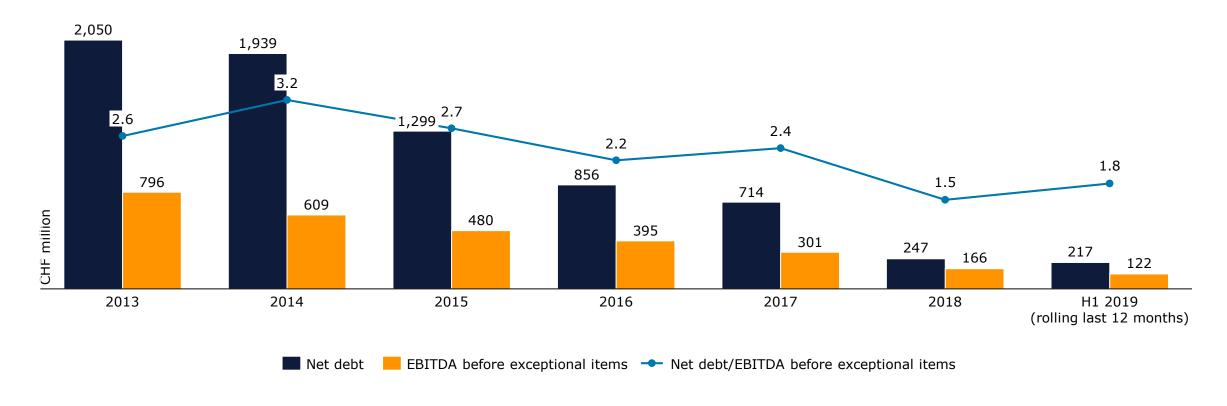


- Strengthened liquidity of CHF 1,306 million
- Financial liabilities of CHF 1,523 million

Financial liabilities



Further reduction in net debt thanks to systematically implementing the financial strategy

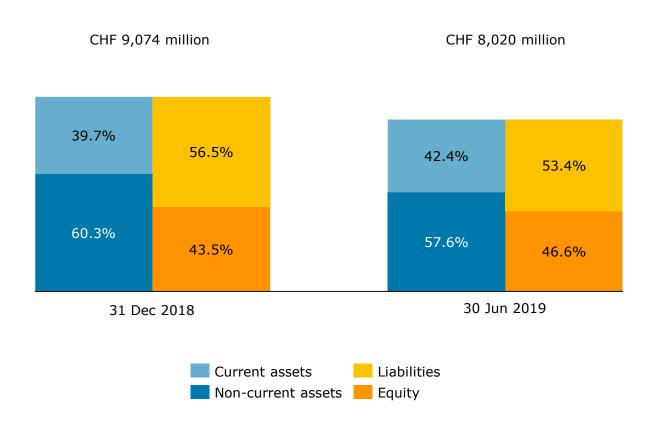


- Net debt further reduced by CHF 30 million to CHF 217 million
- Net debt/EBITDA before exceptional items of 1.8

Solid balance sheet



Liquidity strengthened – equity ratio increased

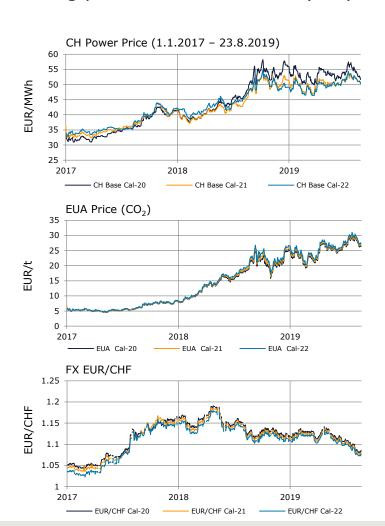


- Liquidity strengthened:
 CHF 1.31 billion (31 Dec 2018: CHF 1.25 billion)
- Equity ratio increased:46.6 % (31 Dec 2018: 43.5 %)

Alpiq will benefit from increased prices from 2020 onwards



Rising prices have a time-delayed positive effect on earnings



Wholesale prices

- Significant increase in electricity prices on the wholesale markets
- Ø Hedging rate: 2020: 39 EUR/MWh

2021: 47 EUR/MWh

CO₂ prices

- Quintupled since mid-2017
- More than doubled in 2018, further increase in 2019

EUR/CHF exchange rate

- Delayed positive currency effect
- Ø Hedging rate: 2020: 1.17 EUR/CHF

2021: 1.14 EUR/CHF

Decarbonisation opens up new business opportunities









Alpiq phases out coal

- Alpiq reduces its carbon footprint by more than 60 %
- Proceeds being used to optimise the balance sheet and further develop growth areas

Alpiq as enabler of CO₂-free mobility

- Market presence of e-mobility expanded in Germany, Austria,
 Switzerland and Italy
- Entry into the area of hydrogen e-mobility to decarbonise Swiss heavy duty traffic

Flexible energy storage solutions as a core competence

- Digitalisation offers additional business opportunities
- Development of new business models together with the customer
- Alpiq well positioned as an early mover in the energy industry



Financial calendar 2020



2 March 2020

Annual Results 2019

Annual Media and Financial Analyst Conference

13 May 2020

2020 Annual General Meeting

Disclaimer



This communication contains, among other things, forward-looking statements and information. Such statements include, but are not limited to, statements regarding management objectives, business profit trends, profit margins, costs, returns on equity, risk management or the competitive environment, all of which are inherently speculative in nature. Terms such as "anticipate," "assume," "aim," "goals," "projects," "intend," "plan," "believe," "try," "estimate," and variations of such terms, and similar expressions have the purpose of clarifying forward-looking statements. These statements are based on our current estimates and assumptions, and are therefore to some extent subject to risks and uncertainties. Therefore, Alpiq's actual results may differ materially from, and substantially contradict, forward-looking statements made expressly or implicitly. Factors contributing to or likely to cause such divergent outcomes include, but are not limited to, the general economic situation, competition with other companies, the effects and risks of new technologies, the Company's ongoing capital needs, financing costs, delays in integrating mergers or acquisitions, changes in operating expenses, currency fluctuations, changes in the regulatory environment on the domestic and foreign energy markets, oil price and margin fluctuations for Alpiq products, attracting and retaining qualified employees, political risks in countries where the Company operates, changes in applicable law, the realisation of synergies and other factors mentioned in this communication.

Should one or more of these risks, uncertainties or other factors materialise, or should any of the underlying assumptions or expectations prove incorrect, the results may differ materially from those stated. In light of these risks, uncertainties or other factors, the reader should not rely on such forward-looking statements. The Company does not assume any obligation beyond those arising out of law to update or revise such forward-looking statements, or to adapt them to future events or developments. The Company points out that past results are not meaningful in terms of future results. It should also be noted that interim results are not necessarily indicative of the year-end results.

This communication is neither an offer nor an invitation to sell or buy securities.